

#### THE UNIQUE EXPERIENCE OF ILLY, JUST A FEW STEPS FROM YOUR DESK.

SAVOUR EVERY MOMENT, ALSO AT WORK.

illy brings taste and beauty to every professional environment, making every coffee break enjoyable.

To the quality of the coffee, we add the attention of every detail of the service, entrusted to exclusive Dealers.

A widespread distribution throughout the country, with delivery of products, machines, complete range of accessories and a specific assistance.

The machines, with professional performance, are **on loan** free of charge, with timely and inclusive technical assistance service, without additional costs.



# THE COFFEE BREAK AT WORK. The advantages of the service



#### **QUALITY EVERYTIME**

Every cup of coffee is perfect.

Everyone can prepare an excellent espresso, thanks to MPS and MPS.M systems.

The capsules are packaged in a protective atmosphere, keeping the aroma intact over time.



#### A VARIETY OF PREPARATIONS

All the preparations that your employees and customers want.

With the same machine you can create a wide variety of tasting experiences: different roasting of coffee, Decaf, Domori Chocolate, Barley and Ginseng, teas and infusions.



#### 100% MADE IN ITALY

The machines and capsules are **Made in Italy**, guaranteeing the highest level of quality.



#### TECHNICAL SUPPORT AND MAINTENANCE

The machines are extremely **functional** and **easy to use**.

Assistance is free and timely as well as the replacement of the machines in case of breakdown is guaranteed.



## PERFECT FOR EMPLOYEE AND CUSTOMERS

A system created to bring excellence to every worplaces, with a brand recognized all over the world and machines designed specifically for the needs of the OCS.





#### illy Blend

**CLASSICO** SMOOTH AND VELVETY





INTENSO

FULL-BODIED



**FORTE** 

RICH AND STRONG

DECAFFEINATO

SMOOTH AND VELVETY



#### **Arabica Selection Guatemala**

**GUATEMALA** 

CHOCOLATE NOTES BOLD



#### **Hot Drinks**

**BARLEY** 

BARLEY & **GINSENG** 





MILK





MIXED BERRIES LEMON TEA



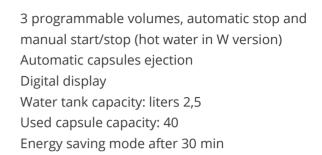
BLACK TEA

**LEAVES** 

#### **ILLY SMART50**



#### ADAPTABLE AND FUNCTIONAL.



Dimensions (wxdxh): 265x360x330 mm

Weight: 7,3 kg

Available also in hot water version

#### **ILLY SMART30**



#### **ILLY SMART10**



#### PRATICAL AND MODERN.

2 programmable volumes and automatic stop Water tank capacity: liters 2,5 Used capsule capacity: 25 Energy saving mode after 15 min

Dimensions (wxdxh): 150x380x285 mm

Weight: 4,4 kg



2 programmable volumes and automatic stop Water tank capacity: liters 0,8 Used capsule capacity: 7 Energy saving mode after 15 min

Dimensions (wxdxh): 105x320x235 mm

Weight: 2,9 kg





SMART<sub>30</sub>

COFFEE PACKS: 15 CAPSULES PER BAG (PACK OF 6 BAGS: 90 CAPSULES) HOT DRINKS: 25 CAPSULES PER BAG (PACK OF 4 BAGS: 100 CAPSULES)



#### illy Blend

#### **INTENSO**

**FULL-BODIED** 



The **Intenso** taste of the unique 100% Arabica illy blend, is ideal for preparing a variety of drinks, and meet the needs of office employees, guests, and clients.

**500 g beans** format has been designed for the consumption of medium-sized offices, in order to retains properties of the coffee once the bag is opened.

It reflects the essence of the *brand* and the combination of sustainable solutions.

**ILLY SAECO ROYAL** 

A timeless icon. A cutting-edge technology and high-level design for workplaces.



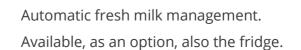
Capacitive interface with illy icons Independent hot water nozzle Height and depth adjustable dispenser for the use of various types of cups and glasses Removable and washable brewing unit for a quick and easy maintenance Wear-proof steel conical blade Advanced electronics prepared for bluetooth connectivity Built-in usb connection

Power supply: 230 V/50 hz Absorbed power 1400 W Coffee beans container: 500 g

Water tank: liters 2.5

Dimensions (wxdxh): 280x460x398 mm

Weight: 10,5 kg





BAG OF 500G PACK OF 6 BAGS: 3 KG

# THE IDEAL SOLUTION FOR LARGE OFFICES.




#### illy Blend

**CLASSICO**SMOOTH AND VELVETY



INTENSO FULL-BODIED





BAG OF 50 CAPSULES PACK OF 4 BAGS: 200 CAPSULES

# FORTE STATE STATE

FORTE

#### **Hot Drinks**



DECAFFEINATED INSTANT ILLY



CHOCOLATE DOMORI



BARLEY HORDEUM

BARLEY & GINSENG HORDEUM



PACKETS OF 250 G PACKS OF 10 PACKETS: 2.5 KG

PACKETS OF 1 KG PACKS OF 10 PACKETS: 10 KG



PACKETS OF 200 G PACKS OF 10 PACKETS: 2 KG



PACKETS OF 500 G PACKS OF 12 PACKETS: 6 KG

#### **FAS 400T**



#### Fully automatic vending machine with bulk loading system.

1 container for capsules with bulk loading of 250 capsules

4 containers for powdered beverages with 3 mixers

1 sugar container

400 cups and 350 stirrers

Cup drop unit with simple cup diameter adjustment

Adjustable stirrer release system.

Dimensions (wxdxh): 530x580x1700 mm

Weight: 110 Kg

Dimensions with door open: 980 mm

#### **M6.M**



#### Semi automatic tabletop machine for lower volume use, with bulk loading system.

1 container for capsules with bulk loading of 150 capsules

4 containers for powdered beverages with 2 mixers

Can also supply hot water

4.5-litre tank

A kit is available to connect the machine directly to the water supply

Dimensions (wxdxh): 450x490x990 mm Weight: 42 Kg



# THE IDEAL ILLY BLEND FOR EVERY PREPARATION.

- Espresso
- Long Espresso
- Double espresso
- Macchiato Caldo (coffee with hot milk)
- Cappuccino
- Cappuccino with cacao
- Marocchino (coffee with milk and cacao)
- Milk with Coffee



CAPPUCCINO

MILK WITH COFFEE

© *illycaffè S.p.A. 2022* «This document is confidential and property of illycaffè S.p.A. Any full or partial distribution, reproduction and/or duplication is strictly prohibited».

## The solution for every office size

SMALL SIZED OFFICES



MEDIUM SIZED OFFICES



LARGE SIZED OFFICES





*illy SMART* 10|30|50





illy Saeco Royal bean to cup





WE HAVE DEVELOPED DIFFERENTIATED SOLUTIONS FOR EVERY WORKING ENVIRONMENT.

The offer for **small size offices** consists of the patented illy coffee capsules and a complete assortment of hot drinks combined with **illy SMART** machines.

For **medium-sized offices**, the beans to cup solution is available thanks to **illy Intenso 500g** and the **illy Saeco Royal** machine, ideal for preparing a variety of drinks also with fresh milk.

The solution for **larger offices** is composed by the patented illy coffee capsules and the prestigious assortment of hot drinks with automatic machines **FAS 400** and **M6.M**.



### CONTACT

#### to your support



#### **TOMMASO LAMBERT**

Mobile +39-3470544993

Tommaso.Lambert@mitaca.it

www.illy.com



